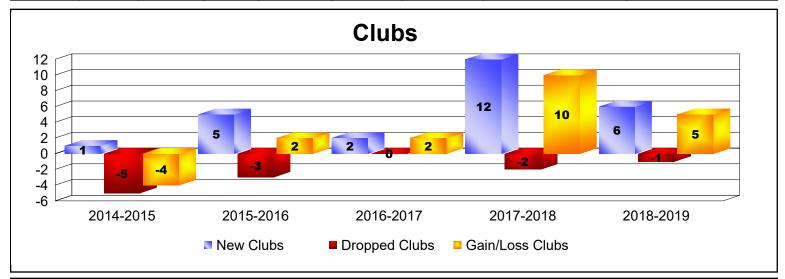
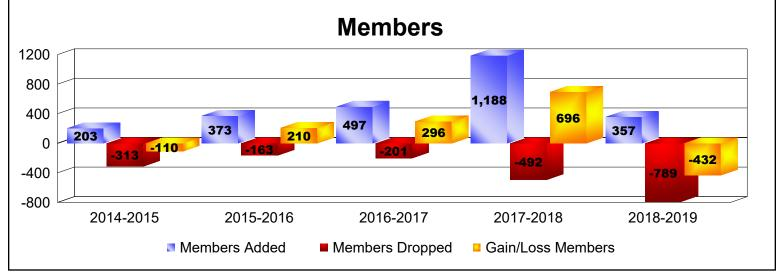
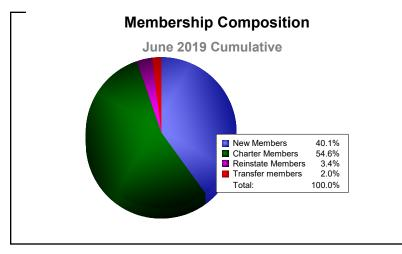
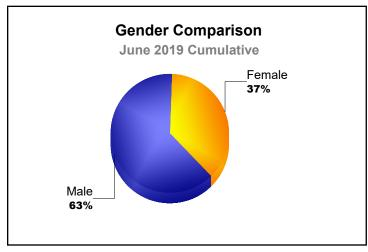
District 321B2 As of June 2019 Cumulative

Year	New Clubs	Dropped Clubs	Gain/ Loss Clubs	New Members	Charter Members	Reinstate Members	Transfer Members	Total Member Added	Total Members Dropped	Gain/ Loss Members
2014-2015	1	-5	-4	113	53	28	9	203	-313	-110
2015-2016	5	-3	2	142	219	12	0	373	-163	210
2016-2017	2	0	2	406	69	18	4	497	-201	296
2017-2018	12	-2	10	819	289	78	2	1188	-492	696
2018-2019	6	-1	5	143	195	12	7	357	-789	-432
Average	5	-2	3	325	165	30	4	524	-392	132









MBR0065 Page 1 of 1 10/23/2019 1:29:18PM